

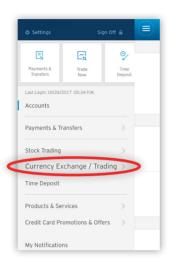
FX Trading Platform

How to log in to the FX trading platform

Sign on to Citi Mobile® and click menu button



Click "Currency Exchange / Trading"



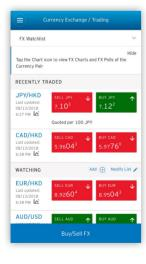
Experience the FX trading platform now



Key Features

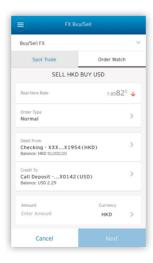
FX Watchlist

- Live streaming FX rates are active buttons that allow you to trade at your preferred rate
- Currency pairs of the last 3 transactions are added automatically to your watchlist



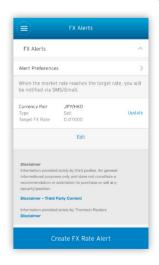
Trade FX & Order Watch

- Trade FX 24/7 via "Spot Trade"*
- Capture market opportunities via "Order Watch" around the clock; execute orders when the market rate has reached your desired rate



FX Alert

- Stay close to the market via SMS or email notification when your target rate is reached
- Maximum 40 rates alerts watched at the same time;
- Good for 1 month at the longest



*Maximum Trading Amount of HK\$150,000 equivalent on Sat – Sun.

^Trading Hour:

 Order Placement/Modification/Deletion
 Order Matching

 Monday: 07:00 - 23:59
 Monday to Sunday: 00:00 - 23:59

 Tuesday to Friday: 00:00 - 03:00
 07:00 - 23:59

 Saturday: 00:00 - 03:00
 03:00

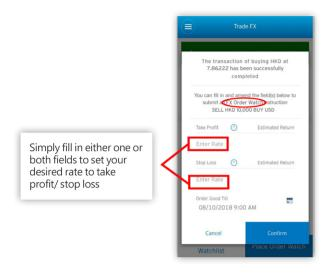
Minimum Trading Amount of HK\$10,000 equivalent; When it comes to accepting the rate instruction on the FX Order Watch from customers, the Bank will consider several factors, including but not limited to the liquidity, scale and/or complexity of the transaction, as well as the transaction fee and its respective cost of sales and distribution, etc. Therefore, the Bank might not be able to accept and process the customer's instruction if the rate indicated by the customer is too close to the FX spot rate.



Enjoy these enhanced features right after the Spot Trade!

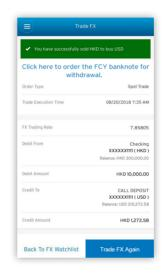
Post-Spot Order Watch

- Immediately place an Order Watch for the currency of your Spot Trade
- Good for 2 months at the longest



FCY Banknote Order Service

- In just one tap after the Spot Trade, you can order the Foreign Currency banknotes for withdrawal
- Select branch for withdrawal at your convenience





Thomson Reuters Insights Available Now!

Partner with Thomson Reuters for a comprehensive FX trading experience with FX Charts and Polls

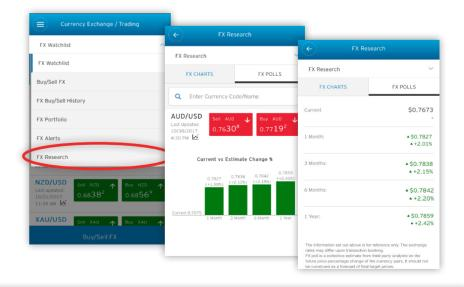
FX Charts

- Click the chart icon to preview the FX chart
- Interactive FX charts cover periods of up to 10 years and at intervals as frequent as 1 minute
- Apply technical analysis with comprehensive technical indicators (e.g. SMA, RSI etc.)

FX Research FX Re

FX Polls

- Choose "FX Research" module and click "FX Polls"
- Insight for customers to understand the market consensus
- Available in 1-month, 3-month, 6-month and 1-year forecasts



Disclaimer: The information and data on these pages are provided by third party providers. Such third party content is for general information only, and does not constitute a recommendation or solicitation to purchase or sell any security/position, and does not take into account any views promulgated by Citigroup, Inc.

Remarks: FX trading involves risks, rates may go up or down. Terms and Conditions apply.